22

26

819

126

A

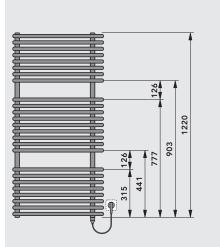
315 441

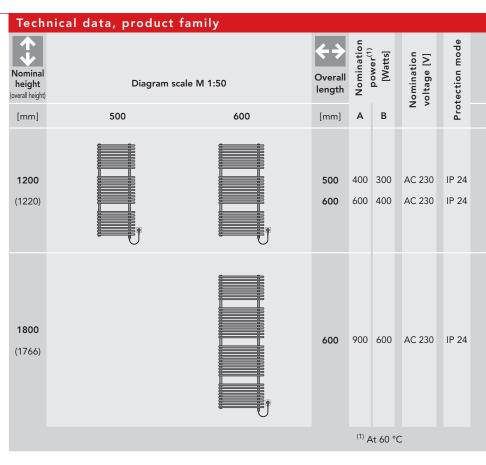
945

1766

1323 1449

Vertical dimensions [mm]





## Description:

With their built-in electric heating, the electric radiators of the FULDA-E family are elegant Design and bathroom radiators.

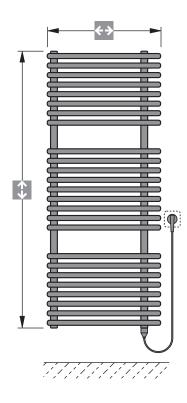
**Self-regulation effect** – the temperature-dependent PTC heating element automatically controls the temperature of the heat-transfer liquid by modifying its electrical resistance.

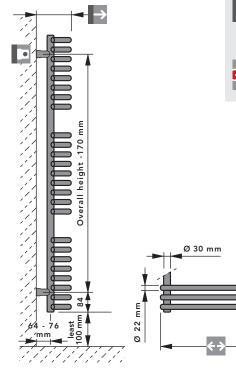
**Basic standard accessories** (included):

- a wall mounting set matching the radiator colour
- fitting aid
- instruction sheet



RAL 9016 Traffic White (See E-heating element output category A)	Various RAL and metallic colours (See E-heating element output category A)	Sanitary ware Colours (See E-heating element output category A)	Chrome-plated (See E-heating element output category B)	Gold-plated (See E-heating element output category B)
ltem no.	ltem no.	ltem no.	ltem no.	ltem no.
DGEEB1205A DGEEB1206A	DGEEF1205A DGEEF1206A	DGEES1205A DGEES1206A	DGEEC1205A DGEEC1206A	DGEEM1205A DGEEM1206A
DGEEB1806A	DGEEF1806A	DGEES1806A	DGEEC1806A	DGEEM1806A







erall depth (incl. wall	clearance)
an overall length of an overall length of	



ca. 75 mm

for an overall length of 500 .... 400 mm for an overall length of 600 .... 495 mm

